caseA PRO-ENVIRONMENT

This drawing may contain:
Ordnance Survey material by permission of Ordnance Survey on behalf of
the Controller of Her Majesty's Stationery Office © Crown Copyright 2011.
All rights reserved. Leicester City Council 100019264.
OS Open data © Crown copyright and database right 2011
Aerial Photography © Bing Maps

No dimensions are to be scaled from this drawing. All dimensions are to be checked on site. Area measurements for indicative purposes only. © LDA Design Consulting LLP. Quality Assured to BS EN ISO 9001 : 2000

Sources Ordnance Survey

NOTE:

Updates to levels around Wygstons House Level revisions to steps in north west Relocated trees to suit below ground rootcell arrangement TS 21/01/14 Various drawing updates Request from LCC (6-15.01.14) TS 20/01/14 Amended to include PMIs up to As Built AM 09/12/14 Relocated HighCross monument

Drawing update request from LCC (13.11.2013) Updates following 'Design Update meeting' (23.07.2013) TS 02/08/13 Updates to tactile units; comments from Access Officer Change to form and finish of porphyry paving Updates following correspondence from LCC 06/06/13 RAs 28/06/13 REV. DESCRIPTION APP. DATE

DRAWN

CHECKED

APPROVED

PB

December 2014

As built

ISSUED BY

SCALE@A1 1:250

DATE

STATUS

General Arrangements Plan Materials And Grading Plan

Jubilee Square Leicester

3416_101

For detailed levels information refer to engineers information EXISTING HIGH CROSS MARKER TO BE RETAINED IN PLACE EXISTING POST BOX RELOCATED STEEL STUDS TO — DEMARCATE CAFE AREA RELOCATED HIGH CROSS LOADING BAY BBC RADIO LAWN SPACE 63.49 LAWN SPACE WYGSTON'S HOUSE 63.60 63.07 63.16 . 63.41 . 63.38 ST HO orey . 63.21 ark 62.61 62.72 . 62.91 62.94 . 62.71 RS 62.63 62.51 62.48 62.60 . 62.65 62.11 62.23 -**♦**-SN81 □ 62.91 62.37 62.46 62.14 62.03 62.10 ⊕_{BH} . 61.77 62.14 IC 62.03 61.94 62.98 . 63.03



LEGEND



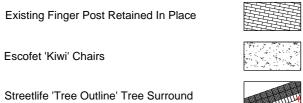
Site Boundary





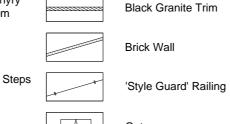
Gulley Locations and 400 x 300 x 150

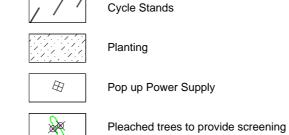
Porphyry drainage channel



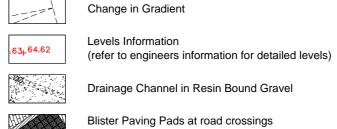


100 x 100mm Porphyry Setts

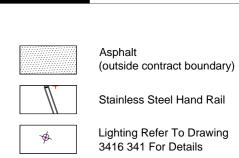








refer to drawing 2416_336 for details



Linear LED Lighting

20M

10M